## NOTE TO USERS

## NI 43xx Pinout Labels for the SCB-68A

SC Express Modules Using the 68-Pin Shielded Connector Block

If you are using an NI 43xx (formerly referred to as SC Express) module with the SCB-68A, you can print and attach a connector-specific pinout label to the cover of the connector block for easy connection reference. This document provides labels for the following models:

PXIe-4309



Figure 1. PXIe-4309 Connector 0

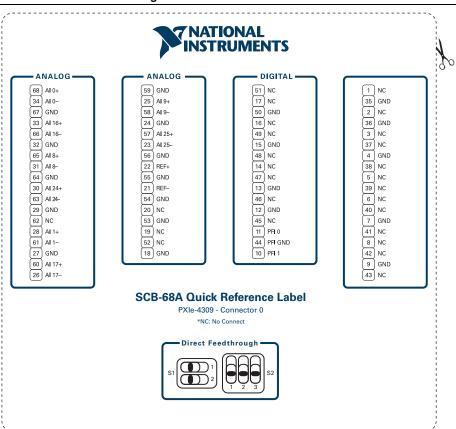


Figure 2. PXIe-4309 Connector 1

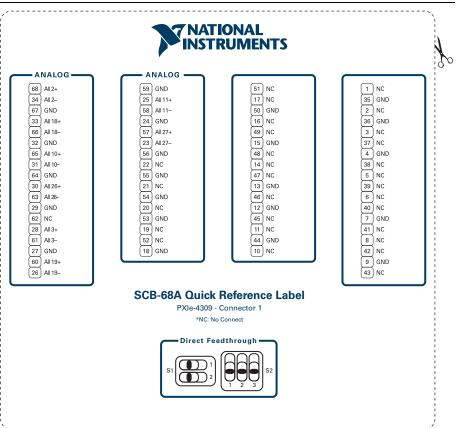




Figure 3. PXIe-4309 Connector 2



Use the following label if you are connecting the SCB-68A to Connector 3 of the PXIe-4309.

Figure 4. PXIe-4309 Connector 3



Refer to the NI Trademarks and Logo Guidelines at ni.com/trademarks for more information on NI trademarks. Other product and company names mentioned herein are trademarks or trade names of their respective companies. For patents covering NI products/technology, refer to the appropriate location: Help»Patents in your software, the patents.txt file on your media, or the National Instruments Patents Notice at ni.com/patents. You can find information about end-user license agreements (EULAS) and third-party legal notices in the readme file for your NI product. Refer to the Export Compliance Information at ni.com/legal/export-compliance for the NI global trade compliance policy and how to obtain relevant HTS codes, ECONs, and other import/export data. NI MAKES NO EXPRESS OR IMPLIED WARRANTIES AS TO THE ACCURACY OF THE INFORMATION CONTAINED HEREIN AND SHALL NOT BE LIABLE FOR ANY ERRORS. U.S. Government Customers: The data contained in this manual was developed at private expense and is subject to the applicable limited rights and restricted data rights as set forth in FAR 52.227-14, DFAR 25.227-7014, and DFAR 25.227-7015.

© 2017 National Instruments. All rights reserved.

377119B-01 Aug17